The Annual Quality Assurance Report (AQAR) of the IQAC (2015-16)

I. Details of the Institution

1.1 Name of the Institution	Dayalbagh Educational Institute		
1.2 Address Line 1	DAYALBAGH		
Address Line 2			
	AGRA		
City/Town			
State	U.P.		
2			
Pin Code	282005		
Institution e-mail address	deidirector@gmail.com		
Contact Nos.	0562 - 2801545		
	Prof. P.K.Kalra		
Name of the Head of the Institution	on:		
Tel. No. with STD Code:	0562 - 2801545		
Mobile:	9458553555		
	Dr. Patan Saini		
Name of the IQAC Co-ordinator:	Dr. Ratan Saini		

Mobile:

9319102047

IQAC e-mail address:

iqac@dei.ac.in

1.3 NAAC Track ID (For ex. MHCOGN 18879) UPUNGN10121

1.4 Website address:

www.dei.ac.in

Web-link of the AQAR:

http://www.dei.ac.in/dei/files/IQAC/AQAR_2015_16.pdf

For ex. http://www.ladykeanecollege.edu.in/AQAR201213.doc

1.5 Accreditation Details

Sl. No.	Cycle	Grade	CGPA	Year of Accreditation	Validity Period
1	1 st Cycle	B++	(83.9%)	2006	5 years
2	2 nd Cycle	А	3.14	2013	5 years
3	3 rd Cycle				
4	4 th Cycle				

1.6 Date of Establishment of IQAC :

DD/MM/YYYY

01/01/1995

1.7 AQAR for the year (for example 2010-11)

2015 - 16

1.8 Details of the previous year's AQAR submitted to NAAC after the latest Assessment and Accreditation by NAAC (*(for example AQAR 2010-11submitted to NAAC on 12-10-2011)*

i.	AQAR	2006-07 : 10-9-2007
ii.	AQAR	2007-08 : 15-9-2008
iii.	AQAR	2008-09 : 20-9-2009
iv.	AQAR	2009-10 : 25-9-2010
۷.	AQAR	2010-11 : 27-9-2011
vi.	AQAR	2011-12 : 28-9-2012
vii.	AQAR	2012-13: 13-10-2014
viii.	AQAR	2013-14: 26-11-2015
ix.	AQAR	2014-15: 27-12-2016

1.9 Institutional Status

l

University	State Central Deemed 🖌 Private
Affiliated College	Yes No
Constituent College	Yes No
Autonomous college of UGC	Yes No
Regulatory Agency approved In	stitution Yes 🖌 No
(eg. AICTE, BCI, MCI, PCI, NC	I)
Type of Institution Co-educa	tion
Urban	✓ Rural Tribal
Financial Status Grant-i	n-aid UGC 2(f) UGC 12B
Grant-in-	aid + Self Financing Totally Self-financing
1.10 Type of Faculty/Programme	
Arts Science	Commerce Law PEI (Phys Edu)
TEI (Edu) 🖵 Engineeri	ng 📝 Health Science 🗌 Management 📝
Others (Specify)	Social Science

1.11 Name of the Affiliating University (for the Colleges)

- 1.12 Special status conferred by Central/ State Government-- UGC/CSIR/DST/DBT/ICMR etc

Autonomy by State/Central Govt. / Universit	y		
University with Potential for Excellence		UGC-CPE	
DST Star Scheme		UGC-CE	
UGC-Special Assistance Programme		DST-FIST	\checkmark
UGC-Innovative PG programmes	\checkmark	Any other (<i>Specify</i>)	UGC - SAP
UGC-COP Programmes			

2. IQAC Composition and Activities

2.1 No. of Teachers	15
2.2 No. of Administrative/Technical staff	2
2.3 No. of students	0
2.4 No. of Management representatives	2
2.5 No. of Alumni	2
2. 6 No. of any other stakeholder and	2
community representatives	_
2.7 No. of Employers/ Industrialists	
2.8 No. of other External Experts	

2.9 Total No. of members	21
2.10 No. of IQAC meetings held	3
2.11 No. of meetings with various stakeholders:	No. Faculty
Non-Teaching Staff Students	Alumni 1 Others
2.12 Has IQAC received any funding from UGC du	uring the year? Yes No 🗸
If yes, mention the amount	
2.13 Seminars and Conferences (only quality relate	d)
(i) No. of Seminars/Conferences/ Workshops/	Symposia organized by the IQAC
Total Nos. 2 International	National State Institution Level 3
(ii) Themes (i) ISO Awareness (ii) Pre	sent Processes Mapping (iii) ISO IA Training
2.14 Significant Activities and contributions made	by IQAC
The ISO implementation is in progress.	

2.15 Plan of Action by IQAC/Outcome

The plan of action chalked out by the IQAC in the beginning of the year towards quality enhancement and the outcome achieved by the end of the year *

Plan of Action	Achievements		
1. Prepare Quality Manual	1. The Institute Launched the ISO		
System and Documented	9001:2008 from April 1, 2008		
procedures and launch	after Internal Auditor training of		
ISO 9001:2008 in the	selected staff members. The		
Institute by organising	Internal Audit was also		
Internal Audit.	conducted in May 2016		

* Attach the Academic Calendar of the year as Annexure - 1.

✓

2.15 Whether the AQAR was placed in statutory body	Yes	No
Management 🖌 Syndicate	Any other body	
Provide the details of the action taken		
Approved by the Standing Committee.		

٦

Criterion – I

I. Curricular Aspects

Level of the Programme	Number of existing Programmes	Number of programmes added during the year	Number of self-financing programmes	Number of value added / Career Oriented programmes
PhD	21	-	-	-
PG	22	-	-	-
UG	28	4	-	4
PG Diploma	8	-	-	-
Advanced Diploma	-	-	-	-
Diploma	11	-	-	-
Certificate	17	-	-	-
Others M.Phil.	21	-	-	-
Total	128	4	_	4
Interdisciplinary				
Innovative				

1.1 Details about Academic Programmes

1.2 (i) Flexibility of the Curriculum: CBCS/Core/Elective option / Open options (ii) Pattern of programmes:

	Pattern	Number of programmes	
	Semester	\checkmark	
	Trimester		
	Annual		
1.3 Feedback from stakeholders* (On all aspects)	Alumni 🖌 Pare	nts \checkmark Employers \checkmark Students \checkmark	
Mode of feedback : Online	✓ Manual ✓	Co-operating schools (for PEI)	
*Please provide an analysis of the feed	lback in the Annexure		

1.4 Whether there is any revision/update of regulation or syllabi, if yes, mention their salient aspects.

Yearly review and updates when suggested.

1.5 Any new Department/Centre introduced during the year. If yes, give details.

Criterion – II

2. Teaching, Learning and Evaluation

2.1 Total No. of permanent faculty

Total	Asst. Professors	Associate Professors	Professors	Others
215	112	22	81	-

2.2 No. of permanent faculty with Ph.D. 180

2.3 No. of Faculty Positions Recruited (R) and Vacant (V) during the year

	sst.	Asso		Profe	ssors	Oth	ners	То	tal
Profe	essors	Profes	ssors						
R	V	R	V	R	V	R	V	R	V
24	51	2	16	2	6	-	-	28	73

2.4 No. of Guest and Visiting faculty and Temporary faculty

2.5 Faculty participation in conferences and symposia:

No. of Faculty	International level	National level	State level
Attended	86	83	7
Presented papers	102	103	4
Resource Persons	16	45	19

2.6 Innovative processes adopted by the institution in Teaching and Learning:

Additional learning material as Audio / Video Lectures developed and available for students on the DEI VIDYAPRASAR, a web portal.

2.7 Total No. of actual teaching days during this academic year

209

2.8 Examination/ Evaluation Reforms initiated by the Institution (for example: Open Book Examination, Bar Coding, Double Valuation, Photocopy, Online Multiple Choice Questions)

Online Submission

- 2.9 No. of faculty members involved in curriculum restructuring/revision/syllabus development as member of Board of Study/Faculty/Curriculum Development workshop
 82
 82
 82
- 2.10 Average percentage of attendance of students
- 2.11 Course/Programme wise distribution of pass percentage : (attached Result as Annexure 2)

Title of the Programme	Total no. of students					
appeared		Distinction %	I %	II %	III %	Pass %

85

2.12 How does IQAC Contribute/Monitor/Evaluate the Teaching & Learning processes :

Class Committees, Feedback forms, Self Assessment Reports

2.13 Initiatives undertaken towards faculty development

Faculty / Staff Development Programmes	Number of faculty benefitted
Refresher courses	18
UGC – Faculty Improvement Programme	02
HRD programmes	-
Orientation programmes	07
Faculty exchange programme	02
Staff training conducted by the university	-
Staff training conducted by other institutions	06
Summer / Winter schools, Workshops, etc.	44
Others	7

2.14 Details of Administrative and Technical staff

Category	Number of Permanent Employees	Number of Vacant Positions	Number of permanent positions filled during the Year	Number of positions filled temporarily
Administrative Staff	105	14	6	2
Technical Staff	130	31	9	7

Criterion – III

3. Research, Consultancy and Extension

3.1 Initiatives of the IQAC in Sensitizing/Promoting Research Climate in the institution

IQAC is working towards creating a positive atmosphere to motivate all faculty members in the field of Consciousness and number of papers have been presented to apply all subjects in the field of consciousness.

3.2 Details regarding major projects

	Completed	Ongoing	Sanctioned	Submitted
Number	3	39	4	5
Outlay in Rs. Lakhs	18.62	2426.31	120.96	18.62

3.3 Details regarding minor projects

	Completed	Ongoing	Sanctioned	Submitted
Number	-	3	2	-
Outlay in Rs. Lakhs	-	10.0	-	-

3.4 Details on research publications

	International	National	Others
Peer Review Journals	143	68	
Non-Peer Review Journals	14	16	
e-Journals	24	03	
Conference proceedings	41	35	8

3.5 Details on Impact factor of publications:

Range	8.3 - 0.1	Average 4.15	h-index	19	Nos. in SCOPUS	3

3.6 Research funds sanctioned and received from various funding agencies, industry and other organisations

Nature of the Project	Duration	Agency	Sanctioned	Received
Mojor Projects		DST	905.43	28.09
		UGC	144.12	45.26
		MHRD	1180.07	2.67
	2015	ISRO	79.42	12.00
	2015- 2016	BRNS	46.48	4.82
		CSIR	22.56	1.16
		DIT	43.23	13.80
		AICTE	-	-
		Any Other	6.0	5.40
Minor Projects	2015-17	UGC	10.0	2.33
Any Other –Startup		UGC	6.0	5.40
	Total		2442.31	188.93

3.7 No. of books published i) W	/ith ISBN No.	11 C	hapters in I	Edited Bo	ooks 36	
ii) W 3.8 No. of University Department		ds from				
	UGC-SA DST	AP	4 5			
	DBT		39			
	DPE		0			
3.9 For colleges Auton INSP		CPE CE		3T Star S ny Other	Scheme (specify)	
3.10 Revenue generated through	consultancy	342000				
3.11 No. of conferences	Level	International	National	State	University	College
organized by the Institution	Number	4	8		2	
organized by the institution	Sponsoring agencies	DST /MHRD /DEI	UGC / DEI		UGC	
3.12 No. of faculty served as exp	erts, chairpersor	ns or resource p	ersons	83		
3.13 No. of collaborations	Internatio	nal 18 Na	tional	23	Any other	4
3.14 No. of linkages created durin	ng this year	13				
3.15 Total budget for research for	current year in	lakhs :				
From Funding agency 246.0	From From	Management of	f University	/College	-	
Total 246.0	17					

3.16 No. of patents received this year

Type of Patent		Number
National	Applied	02
	Granted	
International	Applied	
	Granted	
Commercialised	Applied	
	Granted	

3.17 No. of research awards/

recognitions received by faculty and research fellows Of the institute in the year

Total	International	National	State	University	Dist	College
33	20	27	0	2	0	0

3.18 No. of faculty from the Institution who are Ph. D. Guides and students registered under them

165	
357	

3.19 No. of Ph.D. awarded by faculty from the Institution

3.20 No. of Research scholars receiving the Fellowships (Newly enrolled + existing ones)

JRF	44	SRF	40	Project Fellows	7	Any other	48
				1	-	J	

University level

3.21 No. of students Participated in NSS events:


		National level	International level	
3.22 No.	of students participated in NCC events:			
		University level	State level	750
		National level	International level	
3.23 No.	of Awards won in NSS:			
		University level	State level	
		National level	International level	
3.24 No.	of Awards won in NCC:			
		University level	State level	
		National level	International level	

2000

44

State level

3.25 No. of Extension activities organized



3.26 Major Activities during the year in the sphere of extension activities and Institutional Social Responsibility

NSS Organises medical Camps every alternate Sunday in nearby Village.

NSS & NCC Camps are organised every year.

Criterion – IV

4. Infrastructure and Learning Resources

4.1 Details of increase in infrastructure facilities:

Facilities	Existing	Newly created	Source of Fund	Total
Campus area	44 acre	-	-	44 acre
Class rooms	7850.31Sq.ft	1187 sq mt.	OBC Infra. Fund	47850.31
Laboratories	111327.41			111327.41
	sq. ft			sq. ft
Seminar Halls	4482 sqm		UGC	4482 sqm
No. of important equipments purchased (\geq 1-0 lakh) during the current year.		11	UGC & Others	
Value of the equipment purchased during the year (Rs. in Lakhs)	3060.76	229.19	UGC & Other	3289.95
Others (Solar Power and Buildings)	2372.36	39.76	UGC	2412.12

4.2 Computerization of administration and library

Central Administrative office and Central Library are computerised for day to day activities for efficient working.

4.3 Library services:

	Ex	isting	New	ly added	Total		
	No.	Value	No.	Value	No.	Value	
Text Books	174340		2375		176715		
Reference Books	9802		210		10012		
e-Books							
Journals	153	969030			153	969030	
e-Journals (Package)	5000				5000		
Digital Database							
CD & Video	19	29235.00			19	29235.39	
Others (specify) Rare Books	194				194		

4.4 Technology up gradation (overall)

	Total Computers	Computer Labs	Internet	Browsing Centres	Computer Centres	Office	Depart -ments	Other s
Existing	1163	598			72	134	334	25
Added	17	17						
Total	1175	615			72	134	334	25

4.5 Computer, Internet access, training to teachers and students and any other programme for technology upgradation (Networking, e-Governance etc.)



4.6 Amount spent on maintenance in lakhs :

i) ICT	14.31
ii) Campus Infrastructure and facilities	43.90
iii) Equipments	43.05
iv) Others	60.09
Total :	161.35

5. Student Support and Progression

5.1 Contribution of IQAC in enhancing awareness about Student Support Services

Students are provided career guidance to face interviews and prepare for Competitive examinations through special cells in faculties.

5.2 Efforts made by the institution for tracking the progression

The performance of students is monitored for further improvement of the support services.

5.3 (a) Total Number of students UG PG Ph. D. Others 3433 726 481 59 (b) No. of students outside the state 01 (c) No. of international students % No No % Men Women 1690 36 3009 64 -----

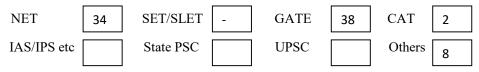
Last Year						This Year					
General	SC	ST	OBC	Physically Challenged	Total	General	SC	ST	OBC	Physically Challenged	Total
2532	776	87	1211	09*	4606	2540	783	95	1281	19*	4699

Demand ratio 1:5 Dropout % 1

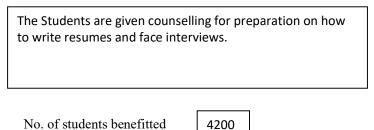
5.4 Details of student support mechanism for coaching for competitive examinations (If any)

The Students are given counsellin competitive examinations.	ng for preparation of	
No. of students beneficiaries	83	

5.5 No. of students qualified in these examinations



5.6 Details of student counselling and career guidance



5.7 Details of campus placement


On campus			Off Campus
Number of Organizations Visited	Number of Students Participated	Number of Students Placed	Number of Students Placed
29	1000	148	NA

5.8 Details of gender sensitization programmes

All Students are given equal opportunities in every activity and function.

5.9 Students Activities

5.9.1 No. of students participated in Sports, Games and other events



5.9.2 No. of medals /awards won by students in Sports, Games and other events

Sports : State/ University level	200	National level	International level	
Cultural: State/ University level		National level	International level	

5.10 Scholarships and Financial Support

	Number of students	Amount
Financial support from institution		
Financial support from government	23	60.47
Financial support from other sources	2	2.16
Number of students who received International/ National recognitions	-	-

5.11 Student organised / initiatives

Fairs : State	e/ University level	-	National level	-	International level	-
Exhibition: State	/ University level	-	National level	-	International level	-
5.12 No. of so	cial initiatives unde	rtaken by	the students	-		
5.13 Major griev	vances of students (i	if any) red	lressed:			

Criterion – VI

6. Governance, Leadership and Management

6.1 State the Vision and Mission of the institution

To bring about physical, intellectual, emotional and ethical integration of an individual with a view to evolving a complete man who possesses the basic values of humanism, secularism and democracy and who is capable of giving a fuller response to social and environmental challenges.

6.2 Does the Institution has a management Information System

An ERP developed to provide central facility for Management of Information and automation of admission process and Students registration, submission of marks, processing of data and computation of results.

6.3 Quality improvement strategies adopted by the institution for each of the following:

6.3.1 Curriculum Development

More number of Bachelor of Vocation Courses have been launched with design to enhance job opportunities for the

6.3.2 Teaching and Learning

ICT is extensively being used to provide effective Teaching Learning facility at distant locations.

6.3.3 Examination and Evaluation

Online Registration and processing of Student enrolment programme is developed and is being used.

6.3.4 Research and Development

Extensive research activities are in progress in the fields of Consciousness, Solar power, Virtual Labs, Nano & Quantum Technology.

6.3.5 Library, ICT and physical infrastructure / instrumentation

Additional infrastructure is being planned for sports activity.

6.3.6 Human Resource Management

Faculty members regularly attend the Seminar, Conferences and Academic Staff College courses for up gradation of knowledge.

6.3.7 Faculty and Staff recruitment

New Faculty, Technical and other staff were recruited as sanctioned by UGC, in the present year.

6.3.8 Industry Interaction / Collaboration

The institute has been working with other Institutes like IIT Delhi, IIT Kanpur, University of Maryland (USA), University of Waterloo (Canada), Christian Albrechts Universitat (Germany) etc.

6.3.9 Admission of Students

Students are admitted on the basis of Qualification, Aptitude and Personal Interview.

Teaching	
Non teaching	
Students	

6.5 Total corpus fund generated

46 Crore

6.6 Whether annual financial audit has been done Yes 🖌 No

6.7 Whether Academic and Administrative Audit (AAA) has been done?

Audit Type	External		Internal	
	Yes/No	Agency	Yes/No	Authority
Academic	no		Yes	AAAC
Administrative	no		Yes	AAAC*

6.8 Does the University/ Autonomous College declares results within 30 days?

	For UG Programmes	Yes V No
	For PG Programmes	Yes 🖌 No
CC /	1 1 1 1 1 1	

6.9 What efforts are made by the University/ Autonomous College for Examination Reforms?

The examination results processing on new ERP developed by the Institute.

6.10 What efforts are made by the University to promote autonomy in the affiliated/constituent colleges?

Not Applicable

6.11 Activities and support from the Alumni Association

Alumni Association, AADEIs, gives strong support in the ongoing TQM project of IQAC, campus placements and direct placements of students in addition to financial support for various activities and facilities.

6.12 Activities and support from the Parent – Teacher Association

Not applicable

6.13 Development programmes for support staff

Support staff is provided opportunities to enhance the skills by attending refresher courses, conferences and seminars.

6.14 Initiatives taken by the institution to make the campus eco-friendly

The Institute is among few organisations in the country which use electricity from in house solar power generation facilities.

Criterion – VII

7. Innovations and Best Practices

7.1 Innovations introduced during this academic year which have created a positive impact on the functioning of the institution. Give details.

The Institute has been named as first Vocational University of the country as it started the NVEQF modular courses of the Government of India.

- 7.2 Provide the Action Taken Report (ATR) based on the plan of action decided upon at the beginning of the year
 - Started B. Voc programs in Textile, Dairy, Renewable Energy for development of entrepreneurs in collaboration with Industry.
 - The process of TQM in association with Alumni Association is progressing at good pace.

7.3 Give two Best Practices of the institution (please see the format in the NAAC Self-study Manuals)

The Institute has unique feature to provide Value Based education based on: 1. Vocational Courses 2. Core Courses.

*Provide the details in annexure (annexure need to be numbered as i, ii,iii)

7.4 Contribution to environmental awareness / protection

100% Solarisation of the Campus with little carbon foot prints as all automobiles are parked at fixed locations after entry.

7.5 Whether environmental audit was conducted?

	l

Yes

7.6 Any other relevant information the institution wishes to add. (for example SWOT Analysis)

The students are provided with inputs of Value and Quality to develop characteristics of humanism, secularism and democracy, to face the challenges of today's world.

8. Plans of institution for next year

- 1. To start Bachelor in Fine Arts, Architecture, Vocational courses on B Voc in Water Sanitation, M Voc in six branches, PG Diploma in Urban Planning & Management, Human Rights design for entrepreneur skill development.
- 2. Will organise IEEE conference on Sigma Six Q and few other conferences.

Signature of the Coordinator, IQAC

Name RATION K. SAINI Name PREM. K. KALRA Patan lani Rem Much

Signature of the Chairperson, IQAC
